NEW! Dust extraction guards:

System solution to ensure low levels of dust when cutting & slotting

Bosch's dust extraction guards ensure that you now also have clear visibility when cutting with angle grinders in stone and concrete. The dust extraction guards are available for all common Bosch angle grinders and ensure efficient dust extraction in every application due to their clever design. Together with the Bosch dust extractors, they form the optimum system solution for ensuring low levels of dust when cutting and slotting with angle grinders.

Oust extraction guards for small angle grinders



GDE 125 EA-S Professional Part no.: 1.600.A00.3DH



GDE 125 EA-T Professional Part no.: 1.600.A00.3DJ



GDE 115/125 FC-T Professional Part no.: 1.600.A00.3DK



st extraction guards for large angle grinders



GDE 230 FC-S Professional Part no.: 1.600.A00.3DL



GDE 230 FC-T Professional Part no.: 1.600.A00.3DM



The cutting depth is variably adjustable on all Bosch dust extraction guards. Connecting them to your Bosch dust extractor is also extremely easy. Attach the dust extraction hose to the dust extraction guard directly or using a power tool adapter - whichever you prefer. The dust extraction guards not only give you a clear view of your workpiece, they also save you time when cleaning up and protect your health!



NEW! More power & endurance than ever the new small angle grinders

now with 1300 or 1700 watts!

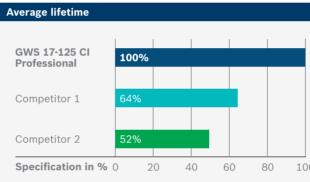
What counts in industrial applications is high productivity, fast work progress and reliability, which is why we have made our angle grinders even more powerful and had the lifetime of our tools tested by the internationally respected and independent SLG testing and certification institute. The outstanding results speak for themselves! Of course, Bosch angle grinders also offer many additional features which assist you during work and provide even more user protection.

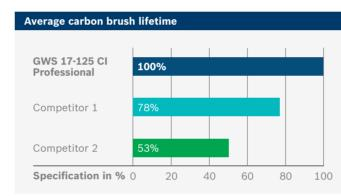
Test winner in average lifetime and carbon brush lifetime











KICK

BACK

Power Tools Divisio

PO Box 98

Uxbridge

UB9 5HN Tel. 0344 736 01093 www.bosch-professional.co.uk

Intelligent Brake System

The brake ensures up to 80% faster disc stop.



Deadman switch

The angle grinder runs only with the switch pressed. When the switch is released, the tool shuts down automatically.



Vibration Control handle

Patented vibration damping system to ensure low user fatigue.



Restart protection

KickBack Stop

the disc jams.

Prevents the tool from automatically starting up after a power cut.

Greater protection because the

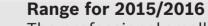
tool automatically shuts down if



Constant Electronic

Power booster for heavy loads. Constant speed, even under load.





The professional small angle grinders with up to 1700 watts Blue power tools: For trade and industry.

Real Bosch


Setting standards -

the small angle grinders











2 | Performance features Performance features | 5

All features at a glance

Here you will find everything you need to know about our comprehensive range of angle grinders at a glance.

ngle grinder	Rated power input	No-load speed	Weight	Disc di	ameter (n	nm)	Speed preselection	Constant Electronic	KickBack Stop and restart protection	Intelligent Increa Brake torque System		handle	SDS- Click	Switch			Part number Angle grinder	Compatible with dust ex- traction guard	Dust extrac-	Angle grinder
				115	125	150				- Jenem	Standard	Vibration		2-way sid	e switch				g	
									KICK BACK	(O)		Control		,	Tri Control L	ock-on				
								CONSTANT	STOP	Intelligent Brake System					Р	ROtection				
GWS 7-115 Professional		11,000	1.9 kg	•							•			•	5	Switch	0601388171 UK (230 v)			GWS 7-115 Professional
GWS 7-115 E Professional	720 W	2,800-11,000	1.9 kg	•			•				•			•			Not in the UK			GWS 7-115 E Professional
GWS 7-125 Professional		11,000	1.9 kg		•						•			•			Not in the UK	GDE 125 EA-S	1.600.A00.3DH	GWS 7-125 Professional
GWS 9-115 Professional		11,500	2.0 kg	•							•			•			0601790070 UK (230 V)	GDE 115/125 FC-T	1.600.A00.3DK	GWS 9-115 Professional
GWS 9-115 P Professional	900 W	11,500	2.1 kg	•							•					•	0601790270 UK (230 V)	GDE 115/125 FC-T	1.600.A00.3DK	GWS 9-115 P Professional
GWS 9-125 Professional		11,500	2.0 kg		•						•			•			Not in the UK	GDE 125 EA-T GDE 115/125 FC-T	1.600.A00.3DJ 1.600.A00.3DK	GWS 9-125 Professional
GWS 11-125 Professional	1100 W	11,500	2.2 kg		•						•			•			0601792070 UK (230 V)	GDE 125 EA-T GDE 115/125 FC-T	1.600.A00.3DJ 1.600.A00.3DK	GWS 11-125 Professional
GWS 11-125 P Professional	1100 W	11,500	2.3 kg		•						•					•	0601792270 UK (230 v)	GDE 115/125 FC-T	1.600.A00.3DJ 1.600.A00.3DK	GWS 11-125 P Professional
GWS 12-125 CIP Professional		11,500	2.2 kg		•			•	•			•	•			•		GDE 125 EA-T GDE 115/125 FC-T	1.600.A00.3DJ	GWS 12-125 CIP Professional
GWS 12-125 CIPX Professional	1200 W	11,500	2.3 kg		•			•	•	•		•				•	Not in the UK Not in the UK		1.600.A00.3DJ	GWS 12-125 CIPX Professiona
GWS 12-125 CIEPX Professional	_	2,800-11,500	2.3 kg		•		•	•	•	•		•				•	Not in the UK		1.600.A00.3DJ	GWS 12-125 CIEPX Profession
NEW! GWS 13-125 CI Professional		11,500	2.3 kg		•			•	•			•	•	•			060179E077 (230 V) U			NEW! GWS 13-125 CI Profession
NEW! GWS 13-125 CIE Professional	1300 W	2,800-11,500	2.3 kg		•		•	•	•			•	•	•			Not in the UK Not in the UK	GDE 125 EA-T GDE 115/125 FC-T	1.600.A00.3DJ 1.600.A00.3DK	NEW! GWS 13-125 CIE Profess
NEW! GWS 13-125 CIX Professional	1300 W	11,500	2.3 kg		•			•	•	•		•		•			Not in the UK	GDE 115/125 FC-T	1.600.A00.3DK	NEW! GWS 13-125 CIX Profess
NEW! GWS 13-125 CIEX Professional		2,800-11,500	2.3 kg		•		•	•	•	•		•		•			Not in the UK	GDE 125 EA-T GDE 115/125 FC-T	1.600.A00.3DJ 1.600.A00.3DK	NEW! GWS 13-125 CIEX Profe
GWS 15-125 CIPX Professional	_	11,500	2.5 kg		•			•	•	•		•				•	Not in the UK	GDE 125 EA-T	1.600.A00.3DJ	GWS 15-125 CIPX Professiona
GWS 15-125 CIEP Professional	_	2,800-11,500	2.5 kg		•		•	•	•			•	•			•	Not in the UK Not in the UK	GDE 125 EA-T GDE 115/125 FC-T		GWS 15-125 CIEP Professiona
GWS 15-125 CIEPX Professional	1500 W	2,800-11,500	2.5 kg		•		•	•	•	•		•			•	•	Not in the UK Not in the UK	GDE 125 EA-T GDE 115/125 FC-T GDE 125 EA-T		GWS 15-125 CIEPX Profession
GWS 15-125 CIH Professional		11,000	2.3 kg		•			•	•			•	•		•		Not in the UK	GDE 115/125 FC-T		GWS 15-125 CIH Professional
GWS 15-125 CIEH Professional		2,800-11,000	2.3 kg		•		•	•	•			•	•		•		Not in the UK Not in the UK	GDE 125 EA-T GDE 115/125 FC-T	1.600.A00.3DJ 1.600.A00.3DK	GWS 15-125 CIEH Professiona
GWS 15-125 CITH Professional		2,800-9,300	2.3 kg		•		•	•	•	•		•	•		•		Not in the UK Not in the UK	GDE 125 EA-T GDE 115/125 FC-T	1.600.A00.3DJ	GWS 15-125 CITH Professional
NEW! GWS 17-125 INOX Professional		2,200-7,500	2.4 kg		•		•	•	•	•		•		•			Not in the UK	GDE 125 EA-T GDE 115/125 FC-T	1.600.A00.3DJ	NEW! GWS 17-125 INOX Profe
NEW! GWS 17-125 CI Professional		11,500	2.4 kg		•			•	•			•	•	•			Not in the UK Not in the UK	GDE 125 EA-T GDE 115/125 FC-T	1.600.A00.3DJ	NEW! GWS 17-125 CI Profession
NEW! GWS 17-125 CIE Professional		2,800-11,500	2.4 kg		•		•	•	•			•	•	•			Not in the UK Not in the UK	GDE 125 EA-T GDE 115/125 FC-T	1.600.A00.3DJ 1.600.A00.3DK	NEW! GWS 17-125 CIE Profess
NEW! GWS 17-125 CIT Professional	1700 W	2,800-9,300	2.4 kg		•		•	•	•	•		•	•	•			Not in the UK Not in the UK		1.600.A00.3DJ	NEW! GWS 17-125 CIT Profess
NEW! GWS 17-125 CIX Professional		11,500	2.5 kg		•			•	•	•		•		•			Not in the UK	GDE 115/125 FC-T		NEW! GWS 17-125 CIX Profess
NEW! GWS 17-125 CIEX Professional		2,800-11,500	2.5 kg		•		•	•	•	•		•		•			Not in the UK	GDE 115/125 FC-T	1.600.A00.3DK	NEW! GWS 17-125 CIEX Profes
NEW! GWS 17-150 CI Professional		9,300	2.5 kg			•		•	•			•		•			Not in the UK Not in the UK			NEW! GWS 17-150 CI Profession

The combo pack – everything in one box

With the combo pack you are perfectly equipped for all cutting applications in stone and concrete. The powerful GWS 13-125 CI Professional ensures a fast work rate, and together with the GDE 115/125 FC-T dust extraction guard it is the perfect system solution for ensuring low levels of dust during work.









Scope of delivery	Part no. 0.601.79E.009							
GWS 13-125 CI	x							
GDE 115/125 FC-T	х							
Diamond cutting disc, 125 mm diameter Part no. 2.608.602.192	х							
L-BOXX 136 Part no. 1.600.A00.1RR	х							
Backing flange	х							
Protective guard Part no. 1.605.510.356	х							
Vibration Control auxiliary handle Part no. 1.602.025.052	х							
Two-hole spanner	х							
SDS quick-locking nut Part no. 1.603.340.031	х							
L-BOXX inlay	х							

