



Approval body for construction products and types of construction

Bautechnisches Prüfamt

An institution established by the Federal and Laender Governments



European Technical Assessment

ETA-22/0338 of 10 August 2022

English translation prepared by DIBt - Original version in German language

General Part

Technical Assessment Body issuing the European Technical Assessment:

Trade name of the construction product

Product family to which the construction product belongs

Manufacturer

Manufacturing plant

This European Technical Assessment contains

This European Technical Assessment is issued in accordance with Regulation (EU) No 305/2011, on the basis of

Deutsches Institut für Bautechnik

Fasteners (Concrete Nails) NB-25, NB-32, NB-38

Power-actuated fastener for multiple use in concrete for non-structural applications

Robert Bosch Power Tools GmbH Max-Lang-Straße 40-46 70771 Leinfelden DEUTSCHLAND

Werke Taiwan

10 pages including 3 annexes which form an integral part of this assessment

EAD 330083-02-0601, Edition 03/2018



European Technical Assessment ETA-22/0338 English translation prepared by DIBt

Page 2 of 10 | 10 August 2022

The European Technical Assessment is issued by the Technical Assessment Body in its official language. Translations of this European Technical Assessment in other languages shall fully correspond to the original issued document and shall be identified as such.

Communication of this European Technical Assessment, including transmission by electronic means, shall be in full. However, partial reproduction may only be made with the written consent of the issuing Technical Assessment Body. Any partial reproduction shall be identified as such.

This European Technical Assessment may be withdrawn by the issuing Technical Assessment Body, in particular pursuant to information by the Commission in accordance with Article 25(3) of Regulation (EU) No 305/2011.

Z64413.22 8.06.01-109/22



European Technical Assessment ETA-22/0338

English translation prepared by DIBt

Page 3 of 10 | 10 August 2022

Specific Part

1 Technical description of the product

The Fasteners (Concrete Nails) NB-25, NB-32, NB-38 are power-actuated fasteners which are placed into the concrete without previous drill by use of a power actuated tool GNB 18V-38 and GNB 18V-40. They are anchored in the concrete by sintering and mechanical interlock.

The fastener (nail) is made of galvanised steel. The nails are arranged and connected with each other by special plastic strips that guides the nails in the gas actuated tool magazine.

The product description is given in Annex A.

2 Specification of the intended use in accordance with the applicable European Assessment Document

The performances given in Section 3 are only valid if the fastener is used in compliance with the specifications and conditions given in Annex B.

The verifications and assessment methods on which this European Technical Assessment is based lead to the assumption of a working life of the fastener of at least 50 years. The indications given on the working life cannot be interpreted as a guarantee given by the producer, but are to be regarded only as a means for choosing the right products in relation to the expected economically reasonable working life of the works.

3 Performance of the product and references to the methods used for its assessment

3.1 Mechanical resistance and stability (BWR 1)

Essential characteristic	Performance
Characteristic values of resistance and displacements	See Annex B2 and C1
Durability	See Annex B1

3.2 Safety in case of fire (BWR 2)

Essential characteristic	Performance	
Reaction to fire	Class A1	
Resistance to fire	No performance assessed	

Assessment and verification of constancy of performance (AVCP) system applied, with reference to its legal base

In accordance with EAD No. 330083-02-0601, the applicable European legal act is: 1997/463/EC (EU).

The system to be applied is: 2+

Z64413.22 8.06.01-109/22



European Technical Assessment ETA-22/0338 English translation prepared by DIBt

Page 4 of 10 | 10 August 2022

5 Technical details necessary for the implementation of the AVCP system, as provided for in the applicable European Assessment Document

Technical details necessary for the implementation of the AVCP system are laid down in the control plan deposited with Deutsches Institut für Bautechnik.

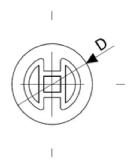
Issued in Berlin on 10 August 2022 by Deutsches Institut für Bautechnik

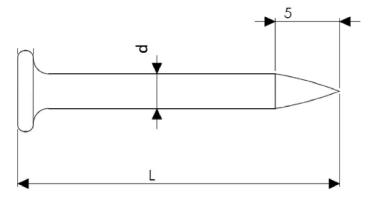
Dipl.-Ing. Beatrix Wittstock Head of Section *beglaubigt:*Baderschneider

Z64413.22 8.06.01-109/22



Description of product: Collated concrete nails






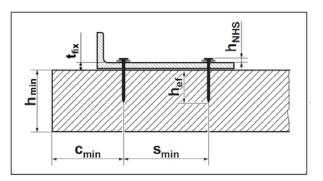




Table A.1:

Collated concrete nails					
name	length L [mm]	shank diameter d [mm]	head diameter D [mm]	nail material	collation colour
NB-25 NB-32 NB-38	25 32 38	2,7 smooth	6,25	galvanized carbon steel	blue

Installed condition:



Fasteners (Cond	crete Nails) NB-25, NB-32, NB-38	
Description of P	roduct	Annex A 1



Specification of Intended use

Anchorages are subject to:

Static and quasi-static loads

Base materials:

- Reinforced or unreinforced normal weight concrete according to EN 206-1:2000
- Strength classes C20/25 to C50/60 according to EN 206-1:2000
- For cracked and non-cracked concrete

Use conditions (Environmental conditions):

• Structures subject to dry internal conditions.

Design

- Verifiable calculation notes and drawings shall be prepared taking account of the loads to be anchored. The position of the anchor is indicated on the drawings (e.g. position of the fastener relative to reinforcement or to supports etc.).
- The anchorages are designed under the responsibility of an engineer experienced in anchorages and concrete work.
- The anchorages are designed in accordance with EN 1992-4:2018, Design Method C
- The fasteners may only be used for multiple fastening of non-structural systems with the following definition:

Number of fixing points $n_1 \ge 6$,

Number of fasteners per fixing point $n_2 = 1$,

Design value of actions F_{Ed} per fixing point $n_3 \le 0.3$ kN.

• The design of the fixture is such that in case of excessive slip or failure of one fastener, the load can be transmitted to neighboring fasteners without significantly violating the requirements on the fixture in serviceability and ultimate limit state.

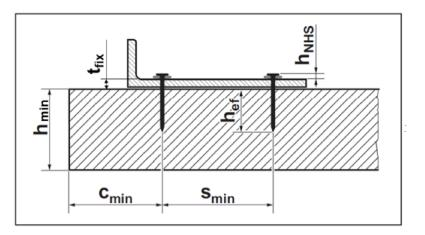
Fasteners (Concrete Nails) NB-25, NB-32, NB-38	
Intended use	Annex B1



Table B2.1: Installation Parameters

Minimum and maximum thickness of the fixtures for NB nails.					
		NB-25 nails	NB-32 nails	NB-38 nails	
Length of nails L		25	32	38	
Effective anchorage depth h _{ef}		≥ 15	≥ 15	≥ 15	
Average anchorage depth when used in maximum concrete strength class h _{ef,m}	[mm]	20,5	20,5	20,5	
Thickness fixture min.		2	5	11	
Thickness fixture max. t _{fix,max}		4	11	17	
Head stand-off hnhs		≤ 10 - t _{fix}	≤ 17 - t _{fix}	≤ 23 - t _{fix}	
Member thickness, spacing and edge distances					
Minimum member thickness h _{min}		80			
Minimum spacing s _{min}	[mm]	200			
Minimum edge distance		150			

To ensure the required embedment depth $h_{\text{ef}} > 15$ mm the maximum nail head stand-off h_{NHS} listed in Table B2.1 must be checked during installation. The nail head stand-off h_{NHS} is defined as distance between the nail head and the surface of the fixture. If the value h_{NHS} is exceeded the nail must be considered as setting defect.

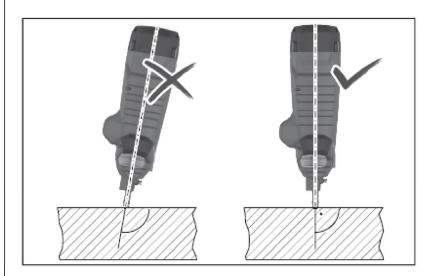


Fasteners (Concrete Nails) NB-25, NB-32, NB-38	
Installation parameters	Annex B 2

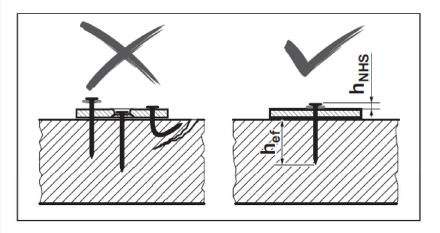


Installation instructions

- Fastener installation in accordance with the manufacturer's specifications and drawings and using the specified installation device.
- Installation to be carried out by appropriately qualified personnel and under supervision of the responsible person for technical matters of the job-site.
- · Fasteners to be installed perpendicular to base material.



- Control for failed fasteners (e.g. too high, too low, bend fastener through contact with hard aggregate).
- Fasteners to be installed ensuring not less than the minimum effective anchorage depth of 15 mm. If the embedment depth is smaller than the minimum effective anchorage depth the nail must be assumed as a setting defect and it must not be loaded.
- Damaged concrete surface by failed settings to be repaired according to EN 1504-3:2005.
- Failed fasteners to be replaced by new fastener >150mm distanced from damaged area.



- Make sure that required effective anchorage length, her stated in Annex B 2 is met.
- Make sure that required nail head stand-off, h_{NHS} stated in Annex B 2 is met.
- Use appropriate fastening tool like stated in Annex B 4.

Fasteners (Concrete Nails) NB-25, NB-32, NB-38	
Installation instructions	Annex B 3



Table B4.1: Setting Tool

Technical data setting tool				
name	GNB 18V-38	GNB 18V-40		
voltage:	18V			
weight (acc. EPTA, with battery 4Ah)	4,6kg			
magazine capacity	22			
nail diameter	2,7-3 mm			
nail length	13-38 mm	13-40 mm		

Bosch GNB18V-38, GNB 18V-40 (both technically identical).



Fasteners (Concrete Nails) NB-25, NB-32, NB-38	
Installation, Setting tool	Annex B4



Table C.1: Characteristic values, Design method C

Characteristic values			NB Nails
Power tool		r 1	GNB18V-38 and
Fower tool		[-]	GNB18V-40
Characteristic resistance for all load directions in uncracked concrete	$F_{Rk,ucr}$	[kN]	0,18
Characteristic resistance for all load directions in cracked concrete	$F_{Rk,cr}$	[kN]	0,10
Characteristic resistance for steel failure with lever arm	M^0 _{Rk,s}	[Nm]	2,27
Installation safety factor	γ inst	[-]	1,4
Partial safety factor	γ м ¹⁾	[-]	1,5
Characteristic spacing	Scr	[mm]	200
Characteristic edge distance	Ccr	[mm]	150
Disales as and under to a sign leading		[mm]	0,1
Displacement under tension loading	δνω	[mm]	0,2
Displacement under shear loading		[mm]	0,2
		[mm]	0,2

¹⁾ In absence of other national regulations.

Fasteners (Concrete Nails) NB-25, NB-32, NB-38	
Characteristic values	Annex C1